

CAUSES OF CRASHES:

- Lack of experience
- Attitudes
- Dangerous Behaviors

BUTLER COUNTY STATS AND FACTS:

60 Percent

of youth killed or seriously injured in **Butler County were** not wearing their seat belt at the time of the crash

406 people/families

Were dramatically impacted by fatal and serious injury car crashes involving youth in Butler County in the last 5 years

23x more

Drivers are 23x more likely to be in a crash if texting while driving

\$659 annually

The average annual premium for a teen driver in Ohio*


*5th highest in the nation

State of Ohio Graduated Drivers License (GDL)

Ohio GDL Made Easy (video)

Lack of Experience

Teen motor/vehicle crashes, like 90% of all crashes, are preventable. The risk of motor vehicle crashes is higher among teens aged 16-19 than among any other age group. In fact, per mile driven, teen drivers in this age group are nearly 3x more likely than drivers aged 20 and older to be in a fatal crash. Teens who are at especially high risk for motor vehicle crashes:



- Male in 2017, the motor vehicle death rate was over 2x higher than for female drivers of the same age
- Teens driving with teen passengers
- Newly licensed teens the crash rate per mile driven is 1.5x higher for 16-year-olds than it is for 18-19 year-olds

Getting licensed only means teens have met state-required practice hours and have passed an on-road test. While they may have a basic knowledge of how to navigate their vehicles in high traffic areas and other challenging situations, they need to gain much more driving experience.

Gaining Experience Resources:

National Highway Traffic Safety Administration (NHTSA) Teen Driving

TeenDriversource.org Pick Your Practice

Tire Rack Street Survival Teen Driving School

Ford Driving Skills for Life

B.R.A.K.E.S. (Be Responsible and Keep Everyone Safe)

NHTSA Traffic Safety Young Drivers Stats

How to Teach Your Teen to be a Safe Driver (video (funny))



Attitude

Research into adolescent brain development explains why established teen driver-education programs have not been more effective in reducing teen crash statistics. Areas in the brain involved in multi-tasking, impulse control, and the ability to envision consequences – areas crucial for driving – are still developing until age 25.

A sampling of teen attitudes from a recent study:



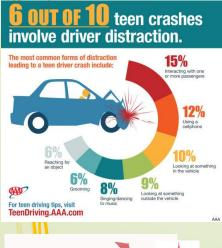
- I'm faced with a lot of distractions
- > I'm sober, I'm safe
- Speeding is normal
- > It's not me, it's them
- I'm a good driver, not a safe driver (teens don't view "good" and "safe" driving as one and the same)

Attitude and Dangerous Behaviors Resources:

What are Visual Distractions While Driving?
National Safety Council (NSC)
"Understanding the distracted brain"
The Hazards of Distracted Driving (Video)
End Distracted Driving (EndDD.org)
AAA Distracted Teens Crash Causation
(video)
MADD Website

Dangerous Behaviors

The simple act of wearing a seatbelts before starting out is an important life-saving habit.



Seatbelts





"Distracted
Driving: It's
Not Just Your
Cellphone"







Information for Parents/Educators

Parents are the Key to Safety:

There are steps you can take to help make sure your teen stays safe on the road. The first thing to do? Be the parent. Get involved in your teen's driving.





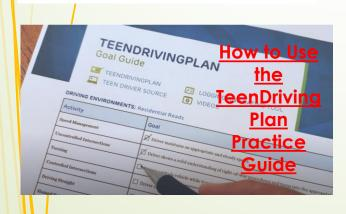
PRACTICE. PRACTICE. PRACTICE











TEENDRIVINGPLAN

Practice Guide YouTube Videos

<u>Parent-Supervised Driving Lesson</u> <u>Plans</u>

Teen Driving Practice Guide

TeenDrivinaPlan Goal Checklist





Additional Resources:

CDC Parents Are the Key to Safe Teen Drivers Downloadable Materials

National Safety Council (NSC) Parents Are the Key

Teens Speak Up About Parents' Risky Driving Behaviors

Educators & Parents -- Ford Driving Skills for Life

Educators -- Impact Teen Drivers Programs



Need to take a juvenile remedial driving course for a 2-point credit on your license or to get your license renewed?

Safety Council of Southwestern Ohio offers classes.

Click here for a list of upcoming dates.

Butler County Statistics on Teen/Youth/New Drivers

Additional Resources:

The Ultimate List of Driving Statistics for 2020

AT&T It Can Wait (Videos)

Take this Phone and Glove It

Students Against Destructive Decisions (SADD)

Teen DUI Statistics and Impaired Driving

CDC Eight Danger Zones for Teens Behind the Wheel

AAA Teen Driver Safety (YouTube Videos)

Impact Teen Drivers (YouTube Videos)

Teen Driving Plan Practice Guide (YouTube Videos)

National Safety Council (NSC) Teen Drivers (Videos)



Other Butler County Statistics:

Butler County Statistics on Seat Belt Use

Butler County Statistics on Distracted Driving

Butler County Statistics on Impaired Driving

Butler County Statistics on Mature Drivers

Butler County Statistics on Other Road Users

Other Butler County Safe Communities' pages:

Seat Belts and Car Seats

Impaired Driving

Distracted Driving

Mature Driversv

Pedestrians & Other Road Users

Other Safety Focus Areas

Get Your Head Out of Your Apps



